Heritage Putty-line

Section Identification Guide







Contents

Outer Frames Sash & Beads Transoms, Mullions & Astragal Bars Extension & Couplers Cills Bay Poles Corner Post	3 4 5 6 7 - 8 9 - 10
57mm Frames	
Opener & Fixed Openr & Fixed With Cill	11 12
70mm Frames	
Opener & Fixed Openr & Fixed With Cill	13 14
Transoms / Mullions	15
Fixed Next To Fixed Fixed Next To Opener Opener Next To Opener	
Astragal Bars	16
A-Shaped Out & In A-Shaped Out / Flat In	

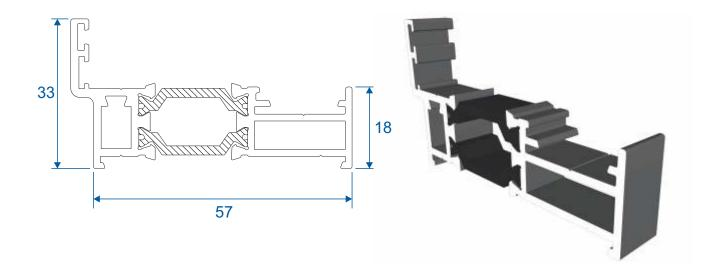
We reserve the right to make changes to the product specification as technical developments dictate, and without prior notice. Pictures shown are for illustrative purposes and are not binding in detail, colour or specification.

2

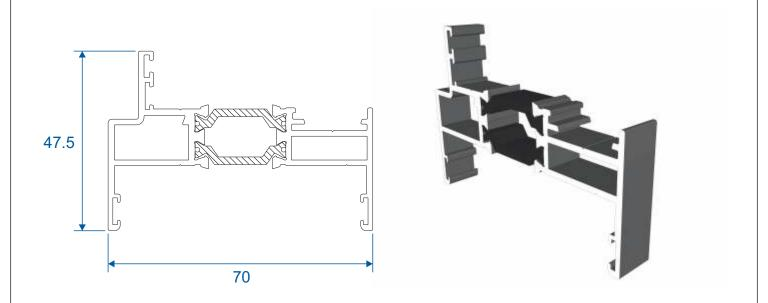
E.& O.E.

Outer Frames

ZSB94 - 58mm Equal Leg

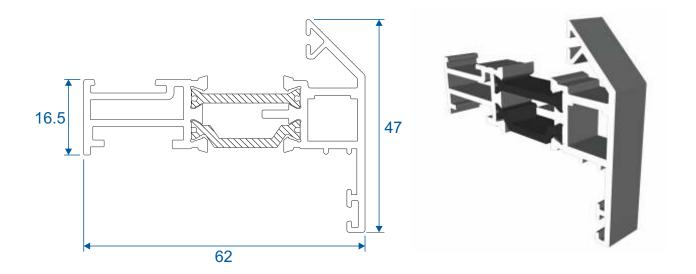


ZSB129 - 70mm Direct Fix



Sash & Beads

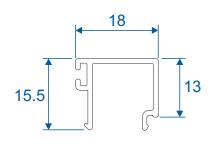
ZSB95 - Sash

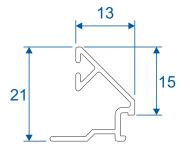


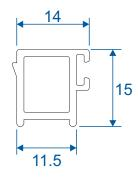
W20167 - Internal Bead

ETC375 - External Bead

ZSB97 - Glazing Reducer







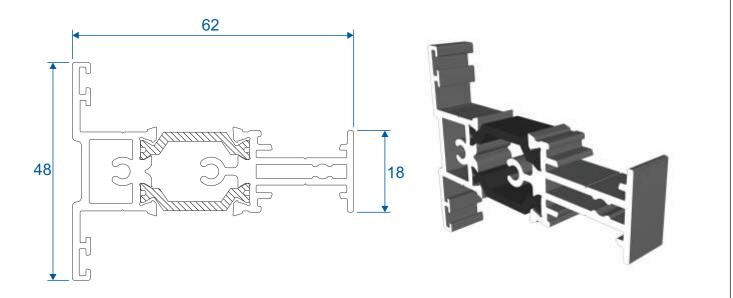




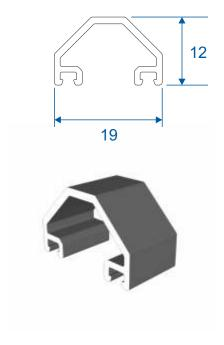


Transom / Mullion & Astragal Bars

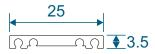
ZSB96 - Transom / Mullion



ZSB98 - A-Shaped Bar



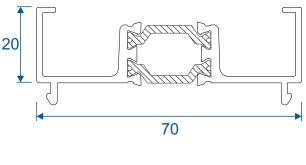
ZSB246 - 25mm Flat Astragal

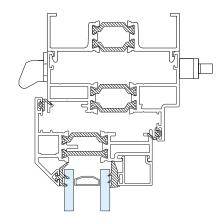


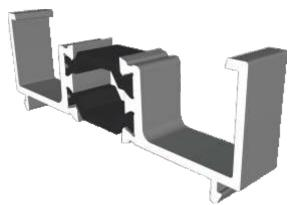


Extension & Coupler

ETC559 - 20mm Head Extension For 70mm Frame

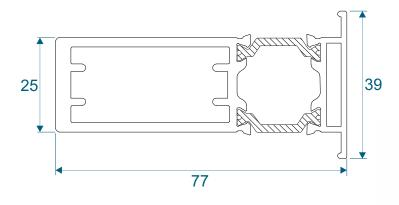






Note there is no extension option for the 57mm frame - if you require trickle vents or an extension you will need to use the 70mm frame option.

ETC517 - 70mm Frame Coupler

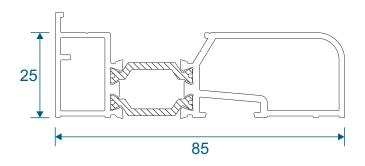


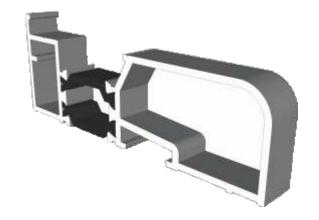


Note there is no coupler option for the 57mm frame - if you require a coupler you will need to use the 70mm frame option.

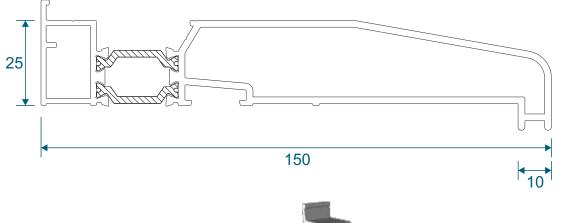
Cills

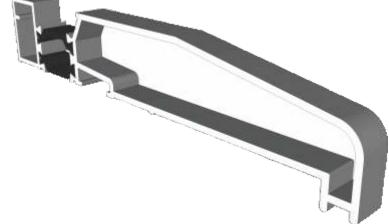
ETC451 - 85mm Cill

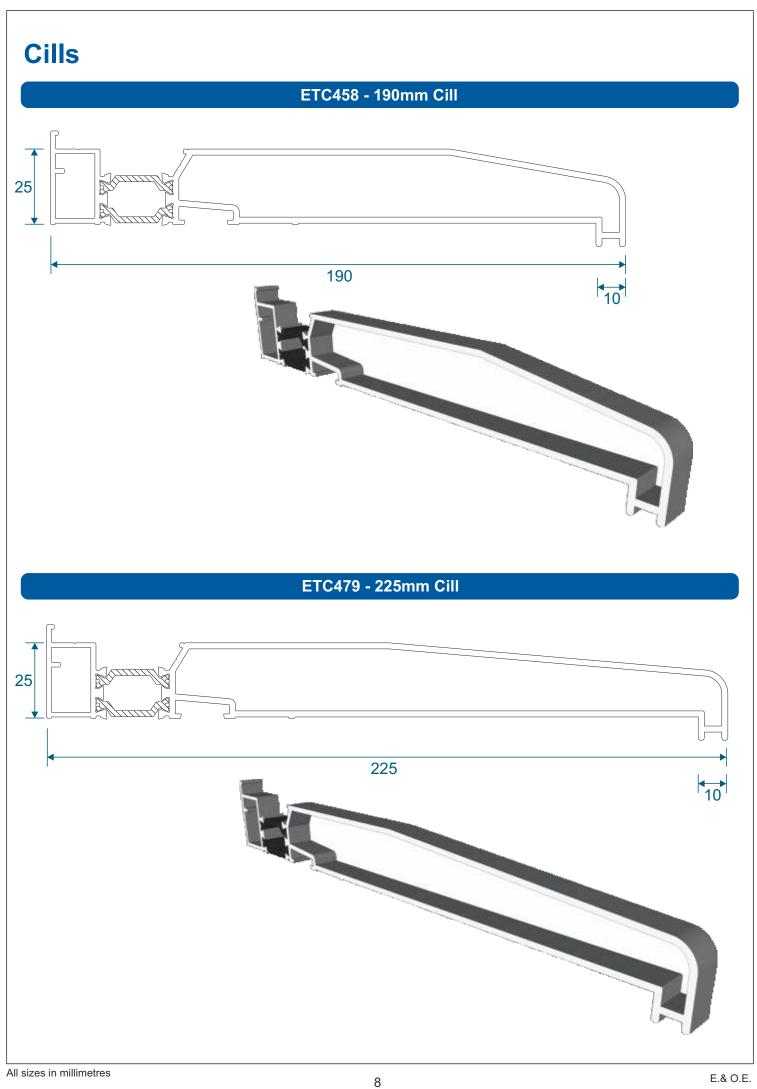




ETC457 - 150mm Cill

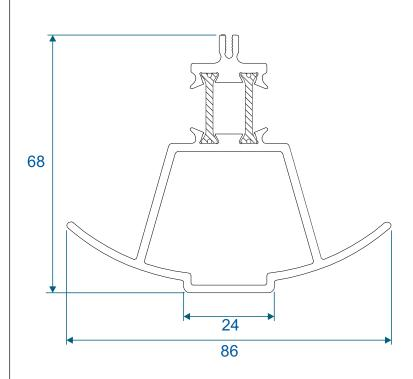


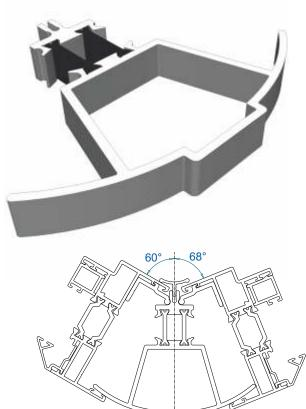




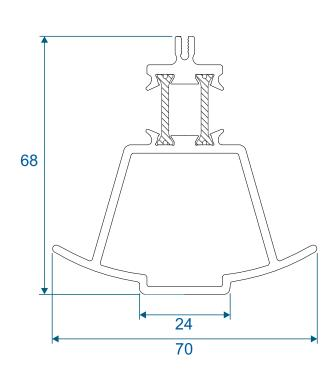
Bay Poles

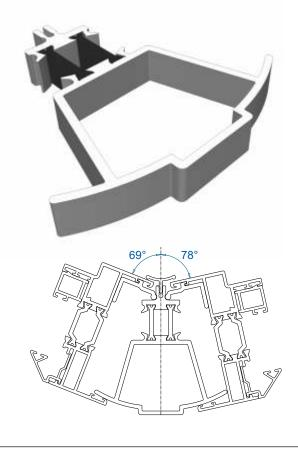
ETC040 - 120° to 136° For 70mm Frame





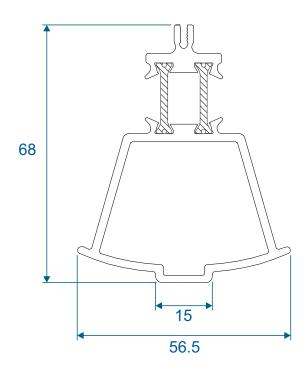
ETC041 - 137° to 155° For 70mm Frame

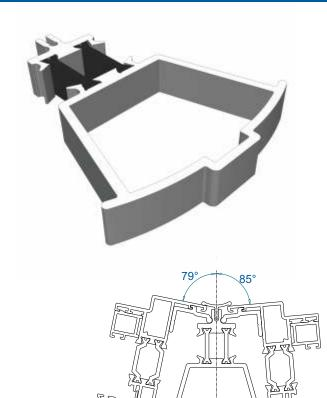




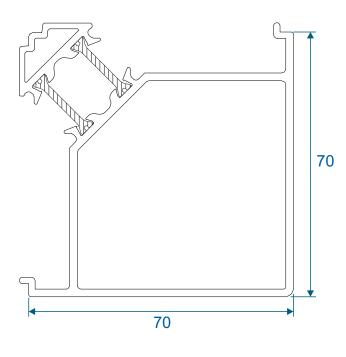
Bay Poles & Corner Post

ETC042 - 156° to 170° For 70mm Frame



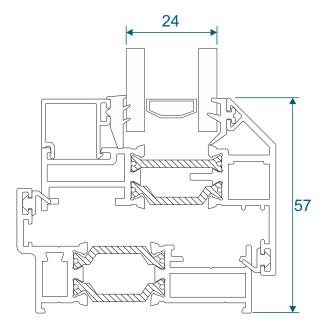


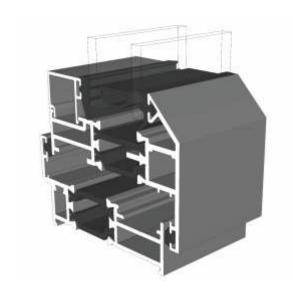
ETC048 - 70mm Corner Post For 70mm Frame



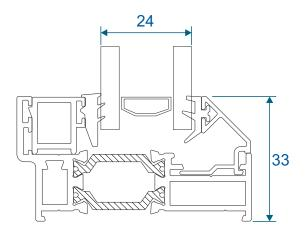


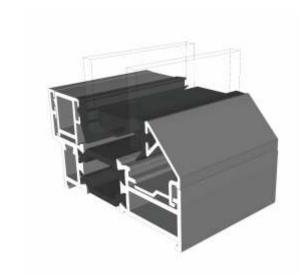
Opener



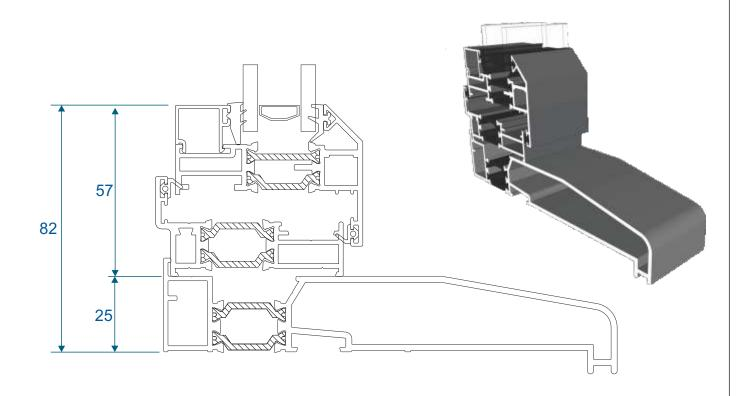


Fixed

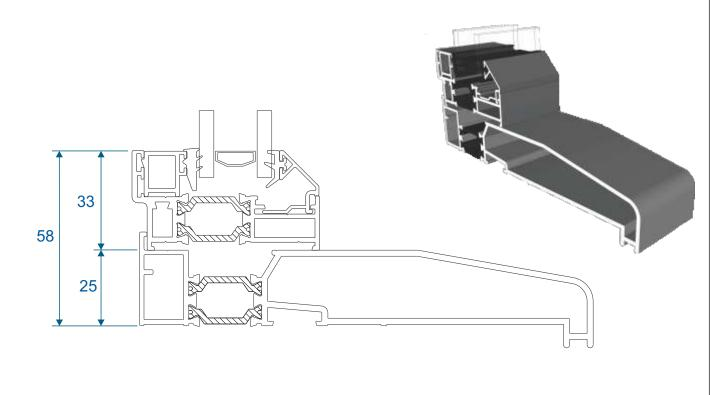




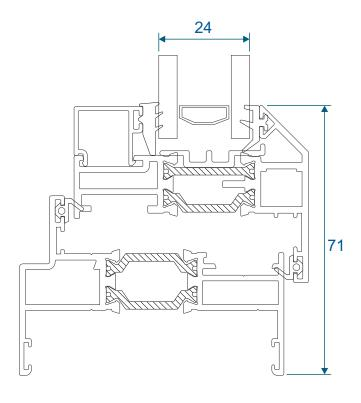
Opener With Cill



Fixed With Cill

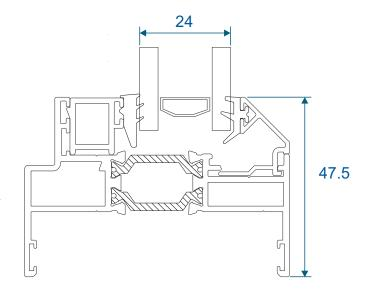


Opener



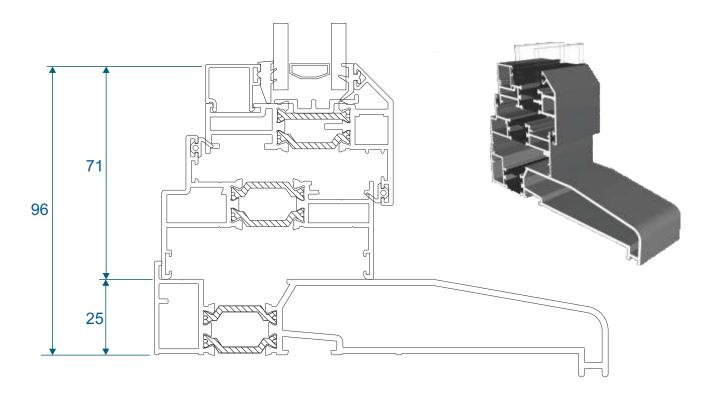


Fixed

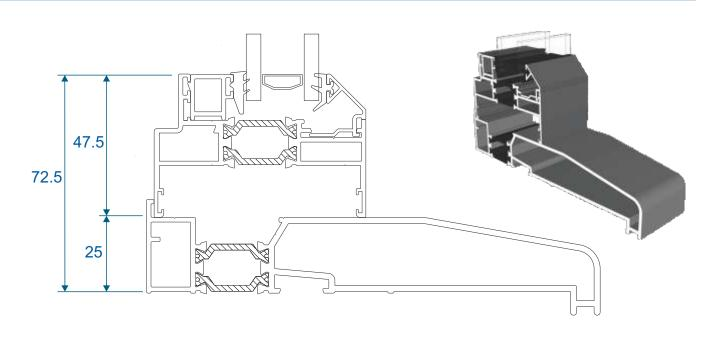




Opener With Cill

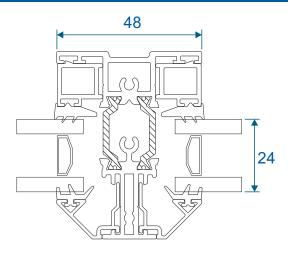


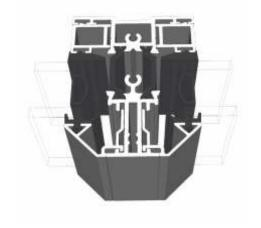
Fixed With Cill



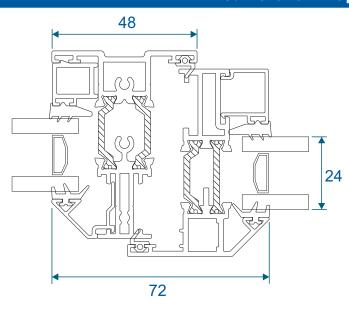
Transoms & Mullions

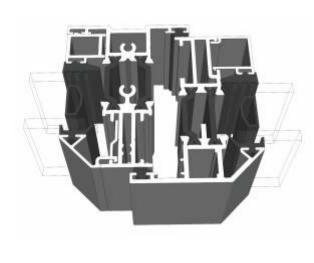
Fixed Lite Next To Fixed Lite



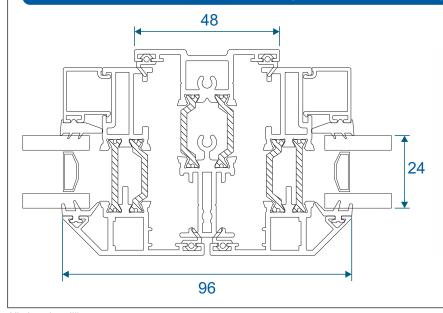


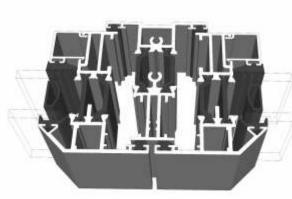
Fixed Next To An Opener





Opener Next To An Opener

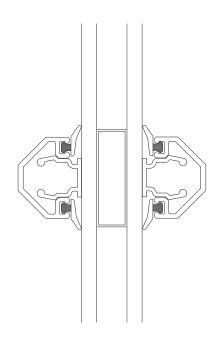


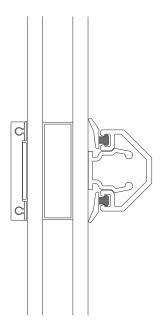


Astragal Bars

'A' Shaped Out And In

'A' Shaped Out / 25mm Flat In











Our unique patented clip on and off astragal enables you to easily glaze and de-glaze your windows when needed. This system enables us to attach a base plate to the glass in a specified place within the controlled environment of the factory. You then simply clip the astragal bar or bars into place on site.



Duration Windows
Thames Development
Charfleets Road
Canvey Island
Essex. SS8 0PQ

sales@duration.co.uk www.duration.co.uk

Head Office 01268 681612 **Showroom** 01268 695100